International Journal of Nursing and Midwifery

Volume 7 Number 1 January 2014 **ISSN 2141-2456**



ABOUT IJNM

The International Journal of Nursing and Midwifery (IJNM) is published monthly (one volume per year) by Academic Journals.

International Journal of Nursing and Midwifery (IJNM) is an open access journal that provides rapid publication (monthly) of articles in all areas of the subject such as family practice, women's health care, emergency nursing, psychiatry, geriatrics, pediatrics etc.

The Journal welcomes the submission of manuscripts that meet the general criteria of significance and scientific excellence. Papers will be published shortly after acceptance. All articles published in IJNM are peer-reviewed.

Submission of Manuscript

Submit manuscripts as e-mail attachment to the Editorial Office at: ijnm@academicjournals.org, ijnm@acadjourn.org. A manuscript number will be mailed to the corresponding author shortly after submission.

For all other correspondence that cannot be sent by e-mail, please contact the editorial office (at ijnm@academicjournals.org, ijnm@acadjourn.org).

The International Journal of Nursing and Midwifery will only accept manuscripts submitted as e-mail attachments.

Please read the **Instructions for Authors** before submitting your manuscript. The manuscript files should be given the last name of the first author.

Editors

Dr. Alleene M. Ferguson Pingenot *California State University, Stanislaus One University Circle DBH 260, Turlock, CA 95382 USA*

Dr. Andrew Crowther Charles Sturt University Leeds Parade, Orange, New South Wales 2800, Australia

Dr. Jacinta Kelly School of Nursing & Midwifery 24 Dolier St, Dublin 2 Ireland

Dr. Jafar Alasad

College of Nursing, King Saud bin Abdulaziz University for Health Sciences (MC 3105) King Abdulaziz Medical City - National Guard Health Affairs P.O. Box 22490, Riyadh 11426, Saudi Arabia

Dr. Fintan Sheerin

School of Nursing and Midwifery, Trinity College Dublin, 24 D'Olier Street, Dublin 2. Ireland Prof. Helen McCutcheon

University of South Australia, School of Nursing & Midwifery GPO Box 2471, Adelaide, South Australia, 5001, Australia

Dr. Panagiotis Christopoulos MD,MSc,PhD,IFEPAG 2nd Dept. Ob/Gyn Medical School, University of Athens 1 Hariton street, 14564, N. Kifissia, Athens,

Greece.

Dr. Arun Kumar Manipal College of Medical Sciences Department of Biochemistry, Pokhara, Nepal India

Dr. Harunor Rashid

Barts and the London Queen Mary's School of Medicine and Dentistry, London The Blizard Building, 4 Newark Street, London E1 2AT, United Kingdom

Editorial Board

Dr. Sawsan Majali

Dar Al Hekma College P.O.Box 34801, Jeddah 21478 Saudi Arabia

Dr. Patricia L. Riley

US Centers for Disease Control and Prevention (CDC) 1600 Clifton Road, NE Mail Stop E-41 Corporate Square Bldg 1, Rm 2409 Atlanta, GA 30329-1902 USA **Dr. Lucille van der Westhuizen** University of Namibia P/B 13301 Windhoek, Namibia

Dr. Imtiaz Wani S.M.H.S Hospital, Srinagar Amira Kadal, Srinagar India

International Journal of Nursing and Midwifery

Table of Content:Volume 7Number 1January2015

ARTICLES

Research Articles

Mothers' validation of midwives care in the management of labour pain in Plateau	
State, Nigeria	1
Grace Daniel, Modupe Oyetunde and Grace Eleri	
The reasons of rising trend of cesarean section rate year after year. A retrospective	0
study Divide Cianai, Alkana Dalaska Minana Kata Zaf Dalija, Elam Zakanai, Malkana	9
Risida Gjonej, Albana Poloska, Mimoza Keta, Zef Delija, Flora Zyberaj, Valbona	

Bezhani and Etleva Smakaj

academicJournals

Vol. 7(1), pp. 1-8, January 2015 DOI: 10.5897/JJNM2014.0141 Article Number: E5285D149904 ISSN 2141-2456 Copyright © 2015 Author(s) retain the copyright of this article http://www.academicjournals.org/JJNM

Full Length Research Paper

Mothers' validation of midwives care in the management of labour pain in Plateau State, Nigeria

Grace Daniel¹*, Modupe Oyetunde² and Grace Eleri³

¹Department of nursing, College of Medical Sciences, University of Jos, Plateau State, Nigeria. ²Department of Nursing, College of Medicine, University of Ibadan, Ibadan, Nigeria. ³School of Nursing, Gwagwalada, Abuja, Nigeria.

Received 8 October, 2014; Accepted 10 December, 2014

One of the major determinants of maternal satisfaction in labour is adequate pain relief or rather the woman being able to cope with the pain. Since midwives are the major health care providers attending to women in labour, this study explored women's validation of the care midwives provide in the management of labour pain in Plateau state Nigeria using a descriptive cross sectional design. Women (n=126) were recruited from a hospital in Jos city, Plateau State. Participants completed the "Client Perception of Caring Scale" and thereafter were interviewed using a structured interview, a day after their delivery; all these were for the women to validate the care given to manage labour pain by the midwives. Mean age of participants was 28 years with a Standard Deviation = 5.6. Majority of the participants that is, 125 (99.2%) are married, 116 (92.1%) are Christians while 67 (53.2%) are multigravid. Findings showed that only 71(56.3%) of the women gave an average score to the midwives, 28 (22.2%) said the nurses really gave them listening ears and reassured them that all will be well and 33 (26.2%) said the interventions were very effective in helping them cope with the labour. Linear regression analyses revealed that there is no association between selected demographic factors (Age, Parity and Ethnicity) and outcome of care given by midwife. Women validated their management of labour pain by midwives to be on the average hence training and retraining of midwives in the area of labour pain management is essential and hospital administrators must employ more midwives into the labour wards so that one on one support is encouraged hence improving the overall satisfaction of labour for any woman.

Key words: Mothers, validation, midwives' care, labour pain, management.

INTRODUCTION

For all women, Labour involves pain. Often the pain of labour is the most severe pain that a woman ever has to face. The woman experiences some degree of stress as her system responds to the physical changes that prepare her to give birth. The pain a woman experiences during labour and birth is subjective, individualized and caused by a number of interrelating factors (Zwellin et al., 2006). Physical, affective, psychosocial and environmental components all shape the pain experience. The perception of labour pain is highly unique and differs from one individual to another though the intensity of pain stimuli in all individuals are the same.

*Corresponding author. E-mail: gracemola2002@yahoo.co.uk. Tel: 08036285950. (Author(s) agree that this article remain permanently open access under the terms of the <u>Creative Commons Attribution</u> <u>License 4.0 International License</u> However, most women rate the pain of childbirth as the most painful experience of their lives.

Therefore, the art of nursing has brought about caring interventions in labour pain management such as massage, touch etc for reasons stated as follows; that women wish to be treated as a whole person by health professionals, they wish to be active participants in their own care, they desire that the treatment should not be worse than the labour and they feel that Western health care does not meet all of their needs (Jansen and Stauffacher, 2010).

Care is an investment of oneself for the benefit of another (person, group, or institution) without regard for personal gain. In nursing, care is the investment of one's personal resources in another in order to promote wellbeing. The nurse's personal resources may include, but are not limited to, knowledge, expertise, time, and emotional energy (Strickland and Dilorio, 2003). Genuine caring focuses on the very nature of a nurses' way of being. To care for every woman in her genuineness is a dignity-protective action that seems to be the very motive of midwifery care for women. It focuses on women's value as genuine humans and, specifically, as prospective mothers (Berg, 2005). The process of caring in nursing can be conceptualized in four levels; acknowledgment of the need for care, a decision to care, the actions and behaviors of the nurse intended to promote the welfare of the other and lastly actualization of the caring experience is the ultimate result of the caring process. The realization that caring has occurred promotes growth and satisfaction in both the nurse and her client (Strickland and Dilorio, 2003).

Quality care is the ultimate goal of nursing. In health care, quality is defined as the degree to which health services increase the likelihood of desired health outcomes which are safe, effective, efficient, equitable and are consistent with current professional knowledge (Naylor, 2003) hence the role of the nurse/midwife as stated in various nursing theories speaks of assisting, intervening, advocating and educating in all effort to promote health. This includes the use of nonpharmacological measures to manage labour pain. It has been found that the use of non-pharmacological pain relief measures by nurses in helping women in labour is supported by 47% of the state board of nursing in the United Kingdom and these therapies have shown positive results with minimal or no adverse effects (Benfield, 2001). Non-pharmacological therapies are largely directed towards prevention of suffering, they include measures like relaxation, breathing techniques, positioning, massage, hot/cold application, music therapy and aromatherapy. However, despite the wide array of nonpharmacological methods available for use in the relief of labour pain, not much has been seen used or taught to women for their use when they have labour pain, the worst of it is the pervasiveness of negative attitude towards women undergoing labour pain and lack of nurses'

interest in caring which has become increasingly problematic to the nursing profession in Nigeria. As the very essence of nursing which is caring is not routinely honored in the day to day activities of professional nurses (Duffy, 2009), more and more of its traditional activities have been progressively given away to other health professionals and increasing reliance on task has emerged making nursing to lack a unique function (Duffy, 2009) in Nigeria.

The process of labour and delivery of a child can be painful, over 90% of women experience verv severe/unbearable labour pain (Charlton, 2005). Severe labour pain has been implicated in contributing to long term emotional stress with potential adverse consequences on maternal mental health and family relationships (Charlton, 2005). However it has been observed that nurses pay little or no attention to managing the pain of labour, they go about their routine nursing activities of hourly vital signs check, hourly fetal heart rate check and four hourly vaginal examination but leaving the women to go on in agonizing pain, labour pain is actually seen as a natural phenomenon that nothing can be done about. These adverse consequences can be prevented if adequate pain management is given to the laboring woman by the midwife.

Nigeria's total fertility rate is among the highest in Africa at 5.7 births per woman, with a population of 166.2 million people and women of child bearing age constituting about 31 million; only about 40% of the deliveries are attended to by trained midwives (Onasoga et al., 2012). According to the Nigerian Demographic and Health Survey findings in 2008, about 60% of pregnant Nigerian women attended antenatal care but only 35% of deliveries are in health care facilities (National Population Commission Nigeria, ICF Macro, 2009). This may not be unrelated to the fact that the quality of care in health facilities is often low and according to Natukunda (2007) women in labour complained of unfriendliness, rudeness, aggressiveness and abusive attitudes of midwives as a factor influencing their choice of delivery at the hospital. With the Nigerian government focusing on achieving the millennium development goals by 2015, more effort is concentrated on saving mothers and newborn lives hence less attention is given to the quality of care that these midwives render in labour. The midwives critical role of providing labour support which includes: Advocacy; tangible support; emotional support that provides reassurance; emotional support that promotes control, security, and comfort; emotional support that requires the nurse's caring behavior; and informational support, is not being met with at the end of the day. That is why validation is important for the assessment of actions in order to establish that they are correct, complete and being implemented as intended and delivering the intended outcome. It involves testing in order to confirm that client's needs are satisfied, however empirical data about Nigerian women's validation of labour pain

management by midwives is limited, hence the thrust of this study is to validate midwives care actions in the management of labour pain in Plateau State. Therefore the specific aims of this study were:

1. To determine midwives care actions in the management of labour pain.

2. To assess how effective the care actions are in the management of labour pain.

3. To validate the care given by midwives in the management of labour pain.

METHODOLOGY

Design

A descriptive cross sectional design was used in this study.

Participants

A simple random sampling technique was used to select the women who delivered in the labour wards of the Hospital. Women with an uneventful pregnancy and delivery, women who had a past history of normal deliveries and women age between 16 to 45years were included in the study while women with high risk pregnancies like multiple pregnancies and women with history of complications in past pregnancies were excluded from the study. The sample size estimates for the women was based on the anticipated proportion of women that come to deliver within 6 months in the hospital, having done a power analysis with 80% power, alpha of 0.05 and using a moderate effect size of 0.5, the estimated sample size needed was calculated to be 126 (Cohen, 1992).

Measures

The first instrument used for the study was a structured interview. According to Drucker in Duffy and Hoskins (2003), "Quality in a product is not what the provider puts in, it is what the customer gets out" hence the interview was used after delivery to validate the effects of the care given to the respondents by midwives and to ascertain whether the midwives were really of help to them in pain management hence providing better understanding of the responses of the participants and thereby increase credibility of the findings. Interviewing skills like communication and probing were used to get information from the respondents. The interview was developed by the researcher and employed only open ended questions. The interview was divided into two sections; Section A consist of the Demographic Proforma which asked questions as regards respondents age, marital status, professional qualification and highest academic qualification; Section B consist of questions aimed at determining midwives attitude to labour pain, the kind of care that was given and how effective was the care given in relieving labour pain.

The second tool used is the client perception of caring scale. It is a questionnaire designed to measure the client's response to the caring behaviors of the nurse. It was suggested that to study "only empirical indicators of caring from the nurse's perspective would not get at the essential structure of the caring interaction as experienced by the client". The items were developed from studies describing the reactions of clients to nurse–client interactions (Strickland and Dilorio, 2003). The content validity index for the client perception of caring scale was determined to be 1.00. Construct validity was determined by using the LaMonica Empathy Profile. This tool, formerly known as the LaMonica Empathy Construct Rating Scale, is a 30-item self-report using a forced-choice format. Scores are obtained on five subscales: responding verbally; nonverbal behavior; respect of self and others; openness, honesty, and flexibility; and perceiving feelings and listening. The reliability index for this tool as a self-report was estimated by a coefficient alpha of .96 (Strickland and Dilorio, 2003).

The instrument was subjected to test before the actual administration. The reliability of the study instrument (Interview) was measured using the internal consistency reliability where a single measurement instrument was administered to a group of women on one occasion to estimate reliability, in effect the reliability of the instrument was judged by estimating how well the items that reflect the same construct yield similar results. Hence what was being looked for is how consistent the results are for different items for the same construct within the measure. 10 women from the hospital were interviewed after they delivered on the care they received from midwives (These women were not part of the study). The responses were analyzed to ascertain the reliability of the instrument. The correlation coefficient was 0.88 thus making the instrument reliable for use. The reliability of the client perception of caring scale was determined by the internal consistency approach. The standardized item alpha coefficient was calculated at .81. Itemto-total correlation averaged .41 for this scale (Adapted from Strickland and Dilorio, 2003).

Procedure

Approval for the study was obtained from the Hospitals' Institutional Review and Ethical Board. Verbal and written information about the study were provided and written informed consent was obtained from the participants. Midwives helped in identifying women who met the inclusion criteria for the study. The interview was conducted on the participants a day after their delivery; this was done in order to give them ample time to rest after the labour process. Privacy was ensured by meeting the women when they are alone and no health workers around during the interview process. The Client Perception of Caring Scale was administered to the client following the interview. The tool consists of 10 items that are rated on a 6point summated rating scale. Each item value was summed to obtain the score. Items 5 and 8 are perceptions associated with non caring behaviors of the nurse, and the item value is reversed before being summed (Strickland and Dilorio, 2003). The study was conducted from September to November, 2012.

Analysis

Data were analyzed using the Statistical Package for Social Sciences (SPSS) version 16.0. Demographic data were analyzed using frequency and percentages. Analyzed data were presented in the form of tables, graphs and figures. Interview was recorded and transcribed. Statistical significance was set at p < 0.05. A linear regression model was used to test for an association between selected demographic variables (Age, ethnicity and Parity) and the outcome of midwives' care.

RESULTS

Demographic characteristics of participants

Table 1 shows that in total, 126 mothers participated in the study. Mean age of participants is 28 years. Majority

 Table 1. Participant characteristics (n = 126).

Demographic characteristic	Frequency (%)
Age	
<20	12 (9.5)
21 – 30	79 (62.7)
31 – 40	31 (24.6)
41 – 50	4 (3.2)
Marital status	
Married	125 (99.2)
Single	1 (0.8)
Religion	
Christian	116 (92.1)
Christian	10 (7.9)
Parity	
Primigravida	52 (41.3)
Multigravida	67 (53.2)
Grandmultigravida	7 (5.5)
Highest qualification	
No School	4 (3.2)
Primary	79 (62.7)
Secondary	11 (8.7)
Tertiary	10 (7.9)
Ethnic group	
Yoruba	6 (4.8)
Hausa	102 (81.0)
Igbo	11 (8.7)
Others	7 (5.5)

79 (62.7%) of the women are between ages 21 to 30 while 12 (9.5) are bellow age 20. Of the participants, 125 (99.2%) are married while only 1(0.8%) was single. Majority 116 (92.1) of the women are Christians while about 10 (7.9%) of the women are Moslems. Quite a good number of the women are multigravida with a frequency of 67(53.2%), primigravida had a frequency of 52 (41.3%) while 7 (5.5%) are grandmultigravida in parity. Majority of the women are primary school holders with a frequency of 79 (62.7%), 33 (26.2%) are secondary school holders, 10 (7.9%) have tertiary level qualification while only 4 (3.2%) did not go to school at all. Majority 12 (81.0%) of the respondents are Hausa, 11 (8.7%) are Igbo, 6 (4.8%) are Yorubas while 7 (5.5%) are from other Nationalities.

Mother's response to type of midwife care received for labour pain

Figure 1 shows the different interventions carried out by

midwives on women to manage labour pain. 25 (19.8%) of the women said they had massage carried out on them, majority 28 (22.2%) said the nurses really gave them listening ears and reassured them that all will be well, 21 (16.7%) of the women said they had known about the breathing techniques in labour from midwives which they used in labour, 18 (14.3%) of the women took up different positions in labour that is, positions that they felt was most comfortable for them at that time. Some of the women had a combination of methods. 9 (7.1%) said they had massage carried out on them by the midwives and they combined it with the breathing technique, 13 (10.3%) said they had the breathing and positioning carried out while about 7 (5.6%) said midwives carried out massage on them, they used the breathing technique and they also changed positions.

Reported effect of care strategies by mother's who used them in labour

Figure 2 shows the reported effect of care strategies given by midwives on the women. 38 (30.2%) of the women reported that the care strategies by midwives were somewhat effective in reducing the labour pain however 33 (26.2%) of the women said the interventions were very effective in helping them cope with the labour hence reducing the labour pain while 55 (43.7%) said the strategies were not very effective.

The client perception of caring scale

Table 2 shows the women validating the care given by midwives by using the Client Perception of Caring Scale. The total mean score of perception of care given by midwives was 32.08 (SD ± 5.68). The scores for the client perception of care have a range of between 10 to 60, so scores of \geq 35 were considered as positive care given by the midwives in the management of labour pain. Table 2 showed that 4 (3.2%) of the mothers rated the care they received <20, 43(34.1%) rated them between 21 to 30. These 2 are below average. However, majority 71 (56.3%) rated the midwives between 31 to 40 and 8 (6.3%) between 41 to 50. Table 3 shows findings from the five subscale of the client perception of caring, the mean subscale score for responding verbally with item 'I felt free to talk to this nurse about what concerned me' was $3.42 (SD \pm 1.01)$, majority 46 (36.5%) of the women felt the care was as expected. The mean subscale for non-verbal behavior with items 'I felt the nurse was more interested in her job than my needs' was 3.21 (SD ± 1.49), 'I felt that this nurse could tell when something was bothering' me was 3.38 (SD \pm 0.96), 'I could tell this nurse care about me' was 3.20 (SD \pm 1.04) and 'I could tell this nurse wanted to make me comfortable' was 3.26 (SD \pm 1.03). The mean subscale for openness, honesty and flexibility with item such as 'I felt secure with this

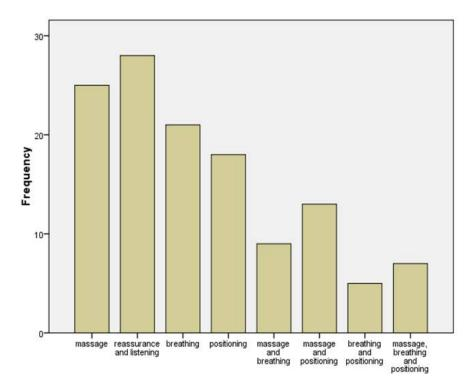


Figure 1. Midwives interventions in managing labour pain.

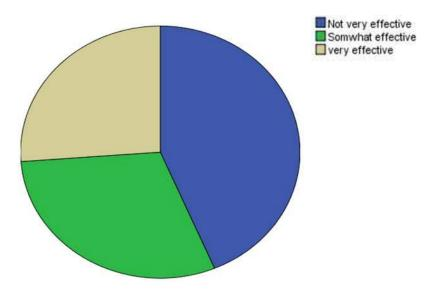


Figure 2. Women's report of care given by midwives.

nurse taking care of me' was 3.30 (SD \pm 1.03). The mean subscale for respect for self and others with items such as 'I felt the nurse really valued me' was 3.26 (SD \pm 1.12), 'I felt frustrated with the nurse's attitude' was 3.28 (SD \pm 1.63). While the subscale for perceived feeling and listening with items like 'I felt that the nurse listened to what I was saying' was 2.84 (SD \pm 1.03), 'I felt reassured when this nurse cared for me' was 3.15 (SD \pm 0.98).

Interview

Questions asked in the interview include; when in pain, what did the nurses do for you? Were the interventions carried out on you effective or not? What was the attitude of the nurse towards you while carrying out these interventions? Which intervention would you say is most effective? Positive statements made by the mothers

Scores/60	Frequency (%)
<20	4 (3.2)
21-30	43 (34.1)
31-40	71 (56.3)
41-50	8 (6.3)
51-60	0 (0)

Table 2. Scores from client perception of caring Scale.

 Table 3. Client perception of caring scale, subscale and item means and standard deviation (n-126).

Characteristic	Mean	SD
Subscale 1: Verbal response (1item)		
I felt free to talk to this nurse about what concerned me	3.42	1.01
Subscale 2: Non verbal behavior (4 items)		
I felt the nurse was more interested in her job than my needs	3.21	1.49
I felt the nurse could tell when something was bothering me	3.38	0.96
I could tell this nurse cared about me	3.20	1.04
I could tell this nurse wanted to make me comfortable	3.26	1.03
Subscale 3: Openness, honesty and flexibility (2 items)		
I felt secure with the nurse taking care of me	3.30	1.03
I felt the nurse really valued me	3.26	1.12
Subscale 4: Respect of self and others (1 item)		
I felt frustrated by the nurse's attitude	3.28	1.63
Subscale 5: Perceived feeling and listening (2 items)		
I felt that the nurse listened to what I was saying	2.84	1.03
I felt reassured when this nurse cared for me	3.15	0.98

during the interview, in validating care they were given by midwives include:

1. "Massage and breathing helped me to calm down and not feel so tense"

2. "I feel comforted by the nurse holding my hands and touching my leg"

3. "Therapies helped me feel relaxed"

4. "Presence of the nurse made me comfortable even though I was in pain"

5. "The fact that the nurses listened to me when I was in pain made me feel okay"

6. "I enjoyed the way nurses communicated with me in a calm manner"

7. "The nurses listened to me even when I was not making sense of the things I said"

8. "The nurses were really gentle when they were carrying out the massage"

9. "The nurses were of help to me in coping with labour pain"

10. "The nurses really encouraged me"

11. "They were nice and welcoming"

Factors associated with outcome of midwives care on labour pain

Linear regression analysis showed that selected demographic variables; Age (β = .092, t =1.005, p = .317), Religion (β = -.008, t = -.090, p = .928) and Parity (β = -.155, t = -1.720, p = .088) do not have any association on labour pain perception. Hence, there is no significant association between selected demographic variables and the outcome of midwives' care on labour pain (Table 4).

DISCUSSION

This study investigated mothers' validation of midwives care in the management of labour pain. Majority of the women in this study reported that they received reassurance from the midwives; midwives listened to

Table 4. Factors associated with midwives care on labour pain.

Model	В	Std error	Beta	t	Sig
(Constant)	2.461	.694	-	3.546	.001
Age	.014	.014	.092	1.005	.317
Religion	023	.252	008	090	.928
Parity	212	.123	155	-1.720	.088

them and then followed by massage. The care strategies used by midwives in this study is consistent with the study by Brown et al. (2001) on women's evaluation of intrapartum nonpharmacological pain relief methods used during labour, the common methods are breathing 42 (91.3%), relaxation 40 (87.0%), position change 26 (56.5%) and massage 25 (54.3%). However other studies have identified non pharmacological pain relief methods like movement and changes in position 66 (77.3%), counter pressure 48 (54.5%) and breathing exercises 56 (63.6%) as methods known and commonly used by midwives and other health care professionals (Almushait and Ghani, 2014). These techniques are meant to reduce painful stimuli and help the women cope with the labour pain. Little wonder that massage is seen to be the least commonly used method by midwives amongst the other methods in this study, this may be related to the fact that most of the labour wards in our Nigerian Hospitals are understaffed, the nurse-patient ratio is usually high hence carrying out massage for a woman in labour may take time and really hard to achieve.

Investigations have found these five non pharmacological methods, which include continuous labour support, touch, bath massage, maternal movement and positions to be very effective in reducing labour pain, increase maternal comfort and outcome of labour (Simkin and Ohara, 2004). A good number of the women in this study said the care strategies were "somewhat effective". This is consistent with other studies which reported that breathing techniques were the most effective pain relieving technique used during labor, followed by relaxation, and massage. The studies showed positive effects of therapies on pain relief and labour outcomes. A study particularly observed significant difference in pain relief after using non-pharmacological strategies, showing reduced pain as cervix dilation increased. It was concluded that the strategies were effective in reducing the intensity of pain in the studied parturient in labor for most of these studies (Brown et al., 2001; Keshavarz et al., 2008; Marie et al., 2009). However, many of the women in this study said the care strategies were "not effective", it is important to know that labor pain is a subjective multidimensional experience and not one specific technique or combination of interventions help all women or even the same woman throughout the labor experience (Brown et al., 2001). Evidence from high income countries have revealed that continuity of midwifery care, continuous support during labour, a good relationship with their care giver and good support during labour and birth are more likely to require less pain, have an intervention free labour and birth, higher perception of control and be more satisfied with their intrapartum care (Hatem et al., 2008; Hodnett et al., 2009; Leap et al., 2010) hence when all these factors are not present, the likelihood of achieving an effective intervention is very slim.

In validating the care provided by midwives, majority of the women in this study reported an average satisfaction with the care they received from midwives in labour pain management. Previous studies in other countries revealed that perception of mothers showed that midwives played a pivotal role in preserving dignity during childbirth. The mothers appreciated feeling valued and respected and dignity was enhanced by nursing care that gave women their preferred level of control (Matthews and Callister, 2006) and others reported having received helpful nursing behaviours. These helpful labor-coping measures that were valued by participants included performing roles of emotional support providers, comforters, information/advice providers, professional technical skills providers, and advocates (Chen et al., 2001).

Even though women in this study felt on the average, it only sends a message and that is, midwives still have to work on their caring skills and attitude so as to have a better impact on managing women in labour. Midwives should be encouraged to reflect on whether they protect women's dignity or contribute to an increased amount of suffering. Protecting women's dignity does not require more time; rather, it demands a consciousness of the importance of a particular dimension in care. Borrowing from the words of Berg (2005), the care the midwife gives in the management of labour pain is "genuine caring in caring for the genuine" that is, a dignity-protective, caring relationship based on embodied knowledge and a balance between the medical and natural perspectives.

This study found that there is no statistically significant association between selected demographic variables and outcome of midwives care on labour pain. This agrees with the study by Bharathi (2010) on effective interventions on pain during labour among primi mothers and their findings which was that no significant association was found in post-assessment level of labour pain perception of experimental and control groups with selected demographic variables such as age, religion, type of family, education, work pattern and area of residence. This is also in line with the study by Faponle et al. (2004) and Kuti et al. (2006) who found no significant relationship between parity and pain perception. Also in the study by Audu et al (2009), age (P = 0.4) had no significant influence on pain perception in labour; Onah et al. (2007) and Kuti et al. (2006) also found no correlation between maternal age, religion and pain perception. In Nigeria, factors like culture play a big role in a woman's response to labour pain and thereafter the management of the pain. For instance Fulani women must not express their pain no matter how bad the pain may be and most women believe that labour pain must just be tolerated hence may be the reason for factors like age, ethnicity and parity not being associated with outcome of labour pain management. The finding of this study however is in contrast with that of Olayemi et al. (2005) where parity was shown to significantly influence pain perception with those of low parity reporting more severe/agonizing pain compared with the grand-multipara. This contrast shows mixed findings which is consistent with so many other findings from other parts of the world.

Conclusion

Mothers validated the care they received from midwives in this study however care received was not so effective hence did not deliver its intended outcome. Health Care Boards of various hospitals should set up standards that will encourage the increase in the number of midwives working in the labour wards as this will improve the nurse-patient ratio thereby enhancing one on one support. Training and retraining of midwives on how to carry out these pain relief measures should also be encouraged as this will help midwives understand patients' needs and enable them provide better support during labor thereby preventing unhelpful nursing behaviors.

Conflicts of interest

The authors have no conflict of interest and no financial disclosure to report.

REFFERENCES

- Almushait M, Ghani RA (2014). Perception toward Non-Pharmacological Strategies in Relieving Labor Pain: An Analytical Descriptive Study. J. Nat. Sci. Res. 4(2):5-12.
- Audu B, Yahaya U, Bukar M, El-Nafaty A, HAbdullahi H and Othman K (2009). Desire for pain relief in Labour in Northeastern Nigeria. J. Public Health Epidemiol. 1(2):053-057.
- Benfield R, Herman J, Katz V, Wilson S, Davis J (2001). Hydrotherapy in labor. Res. Nurs. Health 24(1):57–67.
- Berg M (2005). A midwifery model of care for childbearing women at High Risk: Genuine caring in caring for the Genuine. J. Perinat. Educ. 14(1):9–2.

- Bharathi J (2010). Effective nursing intervention on pain during labour among primi mother. Nurs. J. India 1(6).
- Brown S, Douglas C, Floor L (2001). Women's evaluation of intrapartum non-pharmacological pain relief methods used during labor. J. Perinat. Educ. 10(3):1-8.
- Charlton JE (2005). Core curriculum for professional education in pain; Pain, pregnancy and Labour. IASP Press, Seattle. pp. 2-33.
- Cohen J (1992). A power Primer. Psychol. Bull. 112(1):155-159.
- Duffy JR (2009). Quality caring in Nursing; applying theory to clinical practice, education and leadership. Springer Publishing Company, New York. 6:34-36.
- Duffy J, Hoskins L (2003). The quality caring model; blending dual paradigms. J. Adv. Nurs. Sci. 26(1):77-88.
- Faponle AF, Kuti O (2004). Perception of labour pain by pregnant women in Southwestern Nigeria. Trop. J. Obstet. Gynaecol. 21:153-155.
- Hatem M, Sandall J, Devane D, Soltani H, Gates S (2008). Midwife-led versus other models of care for childbearing women. Cochrane Database Syst. Rev. (4):CD004587.
- Hodnett E, Stremler R, Weston J, Mckeever P (2009). Reconceptualising the hospital labour room: The PLACE (pregnant and laboring in an ambient clinical environment) Pilot Trial Birth 36(2):159-166
- Jansen M, Stauffacher M (2010). Advanced Practice Nursing; Core Concepts for Professional Role Development. Springer Publishing Company. pp. 32–39.
- Keshavarz M, Shariati M, Jahdi F (2008). Effect of complementary therapies on labour pain and labour outcome. Med. Sci. J. Islamic Azad Univ. 18(4):245-50.
- Kuti O, Faponle AF (2006). Perception of labour pain among the Yoruba Ethnic Group in Nigeria. J. Obstet. Gynaecol. 26:332-334.
- Leap N, Dodwell M, Newburn M (2010a). Working with pain in labour: an overview of evidence. Perspective. New Digest 25(6):11-18.
- Leap N, Sandall J, buckland S, Huber U (2010b). Journey to confidence: women's experiences of pain in labour and relational continuity of care. J. Midwifery Women's Health 55(3):234-242.
- Marie R, Vasconcelos G, Janmilli (2009). Effectiveness of nonpharmacological strategies in relieving labour pain. Rev. Esc. Enferm. USP. 43(2):435-41.
- National Population Commission Nigeria, ICF Macro (2009). Nigeria Demographic and Health Survey 2008. Abuja Nigeria: National Population Commission and ICF Macro.
- Natukunda C (2007). Midwifery Behaviour and Practice. Accra: Mikono Publisher.
- Naylor M (2003). Nursing intervention, research and quality of care; influencing the future of health care. J. Nurs. Res. 52(6):380-385.
- Olayemi O, Adeniji RA, Udoh ES, Akinyemi OA, Aimakhu CO, Shoretire KA (2005). Determinants of pain perception in labour among parturient at the University College Hospital, Ibadan. J. Obstet. Gynaecol. 25:128-130.
- Onah HE, Obi SN, Oguanuo TC, Ezike HA, Ogbuokiri CM, Ezugworie JO (2007). Pain perception among parturients in Enugu, Southeastern Nigeria. J. Obstet. Gynaecol. 27(6):585-588.
- Onasoga OA, Opiah, MM, Achi OT, Iwolisi A (2012). Perceived effects of midwives attitude towards women in labour in Bayelsa State, Nigeria. Arch. Appl. Sci. Res. 4(2):960-964.
- Strickland O, Dilorio C (2003). Measurement of nursing outcomes, Volume 2. Client Outcomes and Quality of care, 2nd Edition. Springer publishing company, New York. 233- 242.
- Zwelling E, Johnson K, Allen J (2006). How to implement complementary therapies for laboring women. J. Matern. Child Nurs. 31(6):364-70.

academicJournals

Vol. 7(1), pp. 9-15, January 2015 DOI: 10.5897/JJNM2014. 0144 Article Number: D9A3FC549909 ISSN 2141-2456 Copyright © 2015 Author(s) retain the copyright of this article http://www.academicjournals.org/JJNM

International Journal of Nursing and Midwifery

Full Length Research Paper

The reasons of rising trend of cesarean section rate year after year. A retrospective study

Risida Gjonej¹*, Albana Poloska¹, Mimoza Keta², Zef Delija², Flora Zyberaj³, Valbona Bezhani³ and Etleva Smakaj³

¹Departament of Medical- Surgical Nursing, Faculty of Technical Medical Sciences, Tiranë, Albania. ²Deparatament of Obstetric- Gynecology, Maternity Hospital "Koço Gliozheni "Tiranë, Albania. ³Departament of Pediatric Nursing, Faculty of Technical Medical Sciences, Tiranë, Albania.

Received 28 October, 2014; Accepted 17 November, 2014

Cesarean section is a surgical procedure which allows the child to birth through uterus incision. Cesarean birth is a procedure that gives resolve problems such as maternal and fetal complications. To study the incidence of cesarean birth, 1982 to 2000 with 2011 to 2013 years were compared to determine indications that contribute to the trend of the increasing number of cesarean deliveries. We studied the clinical charts of 2011 to 2013 from the statistic department of Maternity Hospital "Koco Gliozheni" Tiranë, Albania, For statistical analysis, Statistical Package for the Social Science (SPSS) 11.5 package was used. This is a descriptive study and values will be presented in frequency and percentage. Study of clinical charts of 2011 to 2013 resulted in an average rate of cesarean deliveries of approximately 32.3%. In the year 1982 to 1984, the percentage of cesarean birth was approximately 8.7%, while in 1999 to 2000 the percentage of cesarean birth was approximately 21.7%. Indications that are most important in this study that have contributed to an increase in the number of cesarean births are preeclampsia (9.2%), fetal suffering (13.9%), premature rupture of membranes (9.8%) and the indication which has greater influence in the rising rate of cesarean delivery is previous cesarean births (36.5%). The most frequent reasons for cesarean births in the center where the study was conducted for years January, 2011 till December, 2013 are: previous cesarean section, preeclampsia, fetal suffering. So, previous cesarean births are the most important factor in making decisions about the way of delivery, while in 1982 to 1984 the important factor was fetal suffering. Previous cesarean birth and multiple pregnancies (due to the increased number of in vitro fertilization) represent a growing trend. However, this high percentage of cesarean births in our center is unwarranted, so physicians should be very careful when they select patients for cesarean section. Careful monitoring of the fetus will help in reducing cesarean birth rate in our hospital.

Key words: Cesarean section, fetal and maternal complications, maternal indications, fetal indications.

INTRODUCTION

Cesarean birth means birth of the fetus through laparatomy and hysterotomy (Figures 1 and 2). It is a

common surgical procedure in Obstetrics and Gynaecology and has increased worldwide (Treffers and

*Corresponding author. E-mail: gjonejrisi@yahoo.com

(Author(s) agree that this article remain permanently open access under the terms of the <u>Creative Commons Attribution</u> <u>License 4.0 International License</u>

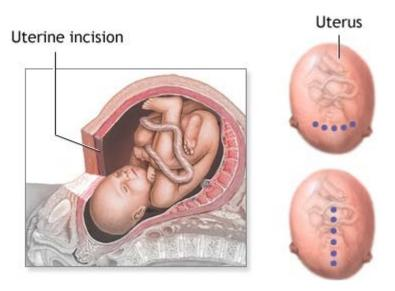


Figure 1. Cesarean performance



Figure 2. Scar appearance

Pel, 1993; Editorial 2000). The dictum "Once cesarean birth always cesarean birth" has prevailed for centuries. (Dake RD 1990). However we will see that late in the 1980s this dictum will lose its meaning (Yang et al., 2009). Cesarean birth is a procedure that gives resolve problems such as maternal and fetal complications.

Today in the world, there are many clinics which tend to control its frequency and to develop policies that work to reduce the number of cesarean births. While in some others the rate are extremely high. This example illustrates the Latin America (Althabe 2006; Abitbol et al., 1997; Belizan et al., 1999; Belizan et al., 2007; Villar et al., 2006) which refers to more than one third of births performed with cesarean section, especially in Brazil that in recent decades the number of cesarean birth presents the highest values compared to all other countries of the world. According to the National Health Survey, the incidence of cesarean birth in Brazil in 2006 was up to 43.6%, but in private clinics it was up to 80% (Torloni et al., 2011).

Albania in the last decade, saw an increase rate of cesarean births which was approximately 31 to 33% (Glozheni 2008), somewhat unjustified (because it has not improved perinatal mortality, reason that can justify this increase in the number of cesarean births) but, even more increases the chances of complications (Althabe and Sosa, 2006; Belizan et al., 2006). Among these complications we can mention: infections (where women who perform the cesarean birth are 20 times more at risk of infections and infective disease than a woman who gave birth through the vaginal) (Conroy et al., 2012; Jido and Grarba, 2012; Sarsam et al., 2005; Smaill and Gyte, 2010), negative impact on breastfeeding (Kuguoglu et al., 2012; Parthasarathy and Rajah, 2011), hemorrhage, pulmonary embolism, urinary tract trauma, risk of uterine rupture in future pregnancies, etc. (Dumont et al., 2001, Grella PV et al., 2006). But why do we experience this global growth of cesarean section rate? Does this mean that women are becoming more powerless and impossible to perform vaginal birth? Does this mean that the

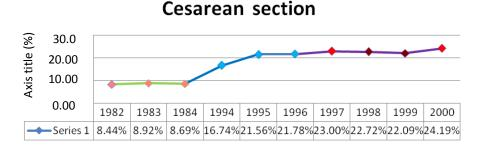


Figure 3. Cesarean section rate.

pelvis of women has become smaller and smaller by not allowing the baby to deliver? Does this mean that the midwives are getting better at recognizing dystocia and fetal distress? (Talbot 2014).

Techniques used in cesarean birth are few. (Althabe et al., 2011) Before 1984s, Albania used classic incision from that year onwards incision takes place in a low segment. (Theodhosi and Kosturi, 2001) Reasons for using this surgical procedure to give birth are much, they are: dystocia, placenta previa, fetal distress, umbilical pro-lapsed, uterine malformations, abnormal presentation of fetus, mother's decision-making, preeclampsia, in vitro fertilization (IVF) procedures etc. (Cunningham et al., 2005; Dunnihoo 1990; Grella et al., 1996; Ricci and Kyle, 2009; Humenick 2006; Davidson 2008). Many theories have tried to explain the upward trend of the number of caesarean births across the world (Humenik 2006). including our country too. The explanation of this trend include: a decrease in vaginal births after cesarean (VBAC), an increase in cesareans performed for maternal request, changes in provider practice patterns, increased number of high-risk expectant mothers and the obstetrical medicolegal environment (ACOG 2010; Barber et al., 2011).

This study is based on the collection of information from the clinical charts of the department of obstetrics. Reasons for physician and documented data in clinical charts help us to determine the causes of the increasing number of cesarean deliveries. In Albania, the number of cesarean delivery has been increasing and this is explained in the tables below. This chart shows how the percentages of cesarean delivery have changed over the years. So we see how has changed the incidence of cesarean delivery from 1983 to 2000. The mean incidence of cesarean section from 1982-1984 is 8.63% and fetal suffering was the main factor with approximately 46%. From 1994 and after, we see a significant increase of cesarean section rate (wih 16.74% in 1994 to 24.19% in 2000). And for these seven years the mean of cesarean delivery is 21.73%. The most important factor that contributed in this period is previous cesarean section with 37%. (Theodhosi and Kosturi, 2001). Figure 3 shows how the percentage of cesarean delivery has changed over the years. Number of cesarean births is calculated by considering the total number of live births for the years in the study.

METHODOLOGY

We studied the clinical charts from January, 2011 to December, 2013 from the statistic department of Maternity Hospital "Koco Gliozheni" Tiranë. Studies of all births were included in this study, specifying the way of birth. In cesarean births, all indications that influenced the realization of birth in this way were collected. So we analyzed the results of cesarean births from 1982 to 2000 and from 2011 to 2013 to see how the trend of cesarean delivery rate change. At the same time the indicators of cesarean delivery are analyzed to explore those factors that contribute most to the increasing number of cesarean birth form January, 2011 to December, 2013. Maternity Hospital "Koço Gliozheni" Tiranë, where the study was conducted is a Tertiary University Center covering a large urban area but also its surroundings. Indications that affect the cesarean birth were calculated for each year. For data analysis, SPSS 11.5 statistical package was used. This is a descriptive study and values will be presented in frequency and percentage.

RESULTS

Since January, 2011 to December, 2013 at the Maternity Hospital "Koço Gliozheni" Tiranë 13,483 babies were given birth to. 4,357 babies were given birth to through cesarean section which means that the rate of cesarean birth is 32.3%. So the cesarean birth rate stands over 30%. Table 1 and Figure 4 present some demographic and obstetrical data that we collected in our study. We see that in 2011 the percentage of cesarean births is 30.2%, in 2012 it increased to 33.9% and decreased to 32.9% in 2013. p- Value is < 0.005. Trend of cesarean deliveries in this center has been increasing except in 2013 which represent a slight decrease: so the incidence of cesarean delivery in 1982 to 1984 was 8.4%, in 1994 to 2000 it runs to 21.7%, and in 2011 to 2013 it fluctuate with an average of 32.3%. A very high percentage compared with what World Health Organization (WHO) recommends (Belizan et al., 1999; Gibbons et al., 2010). (Table 2) This statistical description helps us to establish a clear idea of the factors that have contributed most to the rising number of cesarean births in the center where the study is conducted from 2011 to 2013. So for

	2011	2012	2013
Variable	N=4509	N=4433	N=4541
	Frequency (%)	Frequency (%)	Frequency (%)
Skin colour			
White	3742 (83)	3502 (79)	4087(90)
Gipsy	767 (17)	665 (15)	409 (9)
Moullate	-	266 (6)	45 (1)
Education			
Over 8- year	4193 (93)	3546 (80)	3787 (83.4)
Married	4419 (98)	4353 (98.2)	4405 (97)
Maternal age Age >35 vjeç	546 (12.1)	532 (12)	563 (12.4)
Multiple gestation			
parity> 1	2840 (63)	2997(67.6)	3047(67.1)
Birth weight < 2500-3950 gr > 4000 gr	3697(82) 812 (18)	3710 (83.7) 723 (16.3)	3792 (83.5) 749 (16.5)

Table 1. Demographic and obstetrical data.

* N= total number of births for each year. P- value < 0.005.

 Table 2. Frequency of factors that affected the cesarean birth.

Variable	2011 N=1363 (%)	2012 N=1501 (%)	2013 N=1493 (%)	P Value
	29/41	28/40	28/ 41	0.000
P. Previa	(2.0)	(1.9)	(1.9)	0.823
Multiple Costation	45/77	50/74	55/90	0.061
Multiple Gestation	(3.3)	(3.3)	(3.7)	0.961
Dragolompoio	129/130	139/158	137/140	0.004
Preeclampsia	(9.5)	(9.3)	(9.2)	0.094
Abnormal procentation of fature	68 / 130	72/99	78/144	0.070
Abnormal presentation of fetus	(5.0)	(4.8)	(5.2)	0.976
Fatal distance	195/200	210/235	207/230	0.001
Fetal distress	(14.3)	(14.0)	(13.9)	0.001
Delveta ela	82/158	89/100	88/172	0.007
Ddystocia	(6.0)	(5.9)	(5.9)	0.897
	136/1939	150/1906	146/1952	0.033
Premature rupture of membranes	(10.0)	(9.8)	(9.8)	
Draviava according	490/1028	544/815	546/1035	0.532
Previous cesarean section	(36.0)	(36.3)	(36.5)	
Oth see	806	1006	736	0.004
Others	(13.9)	(14.7)	(13.9)	<0.001

* Others = diabetes, serotine pregnancy, premature, fetal abnormalities, cervical cancer, active infection by herpes etc. * N- number of cesarean delivery. The first number indicates the number of cases solved with surgery and the number after indicates the total number of cases for each year.

placenta previa as a factor we see that it goes from 2.0% to 1.9%. Multiple gestation increases from 3.3 to 3.7%.

Preeclampsia decreased from 9.5 to 9.2%. Fetal distress, dystocia and premature rupture of membranes

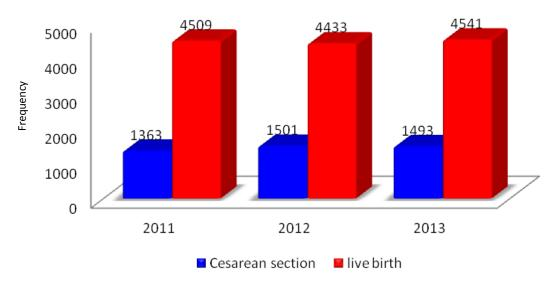


Figure 4. Cesarean section and total live births rate for each year.

Table 3. Frequency	of factors that	t affected the cesare	an birth.
--------------------	-----------------	-----------------------	-----------

Devenuetor	2011	2012	2013	
Parameter	N=1363	N=1501	N=1493	P Value
P.Previa	29/41 (2.0%)	28/40 (1.9%)	28/ 41 (1.9%)	0.823
Multiple Gestation	45/77 (3.3%)	50/74 (3.3%)	55/ 90 (3.7%)	0.961
Preeclampsia	129/130 (9.5%)	139/158 (9.3%)	137/140 (9.2%)	0.094
Abnormal presentation of fetus	68/130 (5.0%)	72/99 (4.8%)	78/144 (5.2%)	0.976
Fetal distress	195/200 (14.3%)	210/235 (14.0%)	207/230 (13.9%)	0.001
Ddystocia	82/158 (6.0%)	89/100 (5.9%)	88/172 (5.9%)	0.897
Premature rupture of membranes	136/1939 (10.0%)	150/1906 (9.8%)	146/1952 (9.8%)	0.033
Previous cesarean section	490/1028 (36.0%)	544/815 (36.3%)	546/1035 (36.5%)	0.532
Others	806 (13.9%)	1006 (14.7%)	736 (13.9%)	<0.001

*Others = diabetes, serotine pregnancy, premature, fetal abnormalities, cervical cancer, active infection by herpes etc. * N- number of cesarean delivery. The first number indicates the number of cases solved with surgery and the number after indicates the total number of cases for each year.

experience a decreasing rate at approximately 0.1 to 0.2% per year. While abnormal presentation of fetus and previous cesarean section show an increasing rate at approximately 0.2 to 0.5%. The most critical factor that affects the trend of increasing cesarean deliveries are previous cesarean births with 36.5% with p-value 0.532. Fetal suffering 14.3% in 2011 decreases to 13.9% (this slight decrease is as a result of a better effort in prenatal care) and p-value 0.001 as in Table 3. Preeclampsia 9.2% although represents a slight fluctuation (this is due to an increased prenatal care) with p-value 0.094 and premature rupture of membranes increases to 9.8% in 2013.

DISCUSSION

At Maternity Hospital "Koco Gliozheni" in Tirana during

the period of January, 2011 to December, 2013 recorded a total of 13,483 births of which 4,357 babies were delivered by cesarean section. The study highlights a high percentage of cesarean births in our country with an average of 32.3%. This is viewed as a growing trend of births by caesarean section by 8.44% in 1982 to 24.19% in 2000 and increased to 32.9% in 2013. The high percentage of cesarean births is an international public health concern. This concern has affected the WHO in determining the rate of cesarean delivery which should not be more than 15%. (Kazmi et al., 2012, Singh and Channawar, 2009) If we compare the percentage of cesarean births of our country with the WHO recommendations (10 to 15%), results will show that cesarean delivery in this tertiary center are about 2.2 times higher than the maxi-mum limit recommended by WHO. The most important factor affecting the increase in the number of cesarean deliveries in our study as well as

in many other studies worldwide is repeated cesarean birth (Goonewardene et al., 2012; Hafeez et al., 2014). Increasing trend of cesarean births is a worldwide phenomenon and the excess of over 15% of the recommendations of the WHO does not bring any benefit (Cheng, 2011; Hou et al., 2014; Bernstein, 2010; Rowaily et al., 2014).

Conclusion

The prevalence of cesarean births in Maternity Hospital center "Koço Gliozheni" in Tirana from January, 2011 to December, 2013 was 32.3%. The most important factors that have contributed to the growing trend of cesarean births are: previous cesarean delivery, preeclampasia, fetal suffering and premature rupture of membranes. Less influential in our study appear placenta previa. While multiple gestation represents a growing trend due to the increasing number of in vitro fertilization. So we recommend:

1. Better prenatal and perinatal care.

2. Careful selection of the women who have previous cesarean section in future pregnancies.

3. Physician consulting with each other before taking the decision of implementation of caesarean birth.

4. Promote vaginal birth to a woman with previous cesarean section if she fulfills the criteria.

Conflict of interest

All authors declare that they have no conflict of interest.

REFERENCES

- Abitbol MM, Taylor-Randall UB, Barton PT, Thompson E (1997). Effect of modern obstetrics on mothers from third-world countries. J. Matern.Fetal Med. 6(5):276-280.
- ACOG (2010). Practice bulletin no. 115. Vaginal birth after previous Cesarean delivery. Obstet. Gynecol. 116:450-463.
- Althabe F, Belizan JM (2006). Caesarean section: the paradox. Lancet 368 (9546):1472-1473.
- Althabe F, Sosa C, Belizan JM, Gibbons L, Jacquerioz F, Bergel E (2006). Cesarean section rates and maternal and neonatal mortality in low-, medium-, and high-income countries: an ecological study". Birth 33:270–277.
- Althabe F, Torloni MR, Betran AP, Souza JP, Widmer M, Allen T, Gulmezglu M, Merialdi M (2011). Classifications for Cesarean Section: A Systematic Review. PLoS ONE 6(1):e14566.
- Barber EL, Lundsberg L, Belanger K, Pettker ChM, Funai EF, Illuzzi JL (2011). Contributing Indications to the Rising Cesarean Delivery Rate. National Institutes of Health. Obstet. Gynecol. 118(1):29–38.
- Belizan JM, Althabe F, Barros FC, Alexander S (1999). Rates and implications of caesarean sections in Latin America: ecological study. Bmj. 319(7222):1397-1400.
- Belizan JM, Althabe F, Cafferata ML (2007). Health consequences of the increasing caesarean section rates. Epidemiology. 18(4):485-486.
- Belizan JM, Cafferata ML, Althabe F (2006). Risks of patient choice cesarean Birth. 33.167–169.
- Bernstein EA (2010). Shift to Cesareans as Preferred Birthing Method: Implications, Risks, and Recommendations.Universityn of South

Florida Scholar Commons. pp1-39.

- Cheng Y (2011). Cesarean Delivery: Factors Affecting Trends. eScholarship. University of California. pp.1-133.
- Conroy K , Koenig AF , Yu YH, Courtney A, Lee HJ, Norwitz ER (2012). Infectious Morbidity After Cesarean Delivery: 10 Strategies to Reduce Risk. Rev. Obstet. Gynecol. 5(2):69–77.
- Cunningham FG, Leveno LC, Bloom SL, Hauth JC, Gilstrap LC Wenstrom KD (2005). Williams obstetrics (22nd ed.). NeW York : McGraW- Hill.
- Dake RD (1990). Fundamentals of Gynecology & Obstetrics. J.B Lippincott Company. pp 373-379.
- Davidson L (2008). Old's Maternal Newborn Nursing & Women's Health Across the Lifespan. 9th edition. Pearson Prentice Hall. pp. 782-787.
- Dumont A, De Bemis L, Bouvier-Colle MH, Breart G, MOMA study group (2001).Cesarean section rate for maternal indication in sub-Saharan Africa: a systemic review. Lancet 358(9290):1328-1333.
- Editorial (2000). Caesarean section on the rise. Lancet. 18.356(9243):1697.
- Gibbons L, Belizán JM, Lauer JA, Betrán AP, Merialdi M, Althabe F (2010). The Global Numbers and Costs of Additionally Needed and Unnecessary Caesarean Sections Performed per Year: Overuse as a Barrier to Universal Coverage World Health Report Background. p.30.
- Glozheni O (2008). Cesarean Delivery- Where Are We Going ? Bulletin of Medicine Science. Supplement 39(3). 16-19.
- Goonewardene M, Manawadu MH, Priyaranjana DV (2012). Audit: The Strategy to Reduce the Rising Cesarean Section Rates. J. Asian Fed. Obstet. Gynaecol. 4(1):5-9.
- Grella PV, Massobrio M, Pecorelli S, Zichella L. (2006). Compendium of gynecology and obstetrics Monduzi Editore S.p.A. 668-671.
- Hafeez M, Yasin A, Badar N, Pasha MI, Akram N, Gulzar B (2014). Prevalence and Indications of Caesarean Section in a Teaching Hospital. JIMSA. 27(1):15-16.
- Hou X, Rakhshani NS, Iunes R (2014). Factors associated with high Cesarean deliveries in China and Brazil - A Call for reducing elective surgeries in moving towards Universal Health Coverage. J. Hosp. Adm. 3(5):67-77.
- Humenik S (2006). NIH weighs in on cesarean birth. J. Perinatal Education 15(1) 3.
- Jido TA , Garba ID (2012). Surgical-site Infection Following Cesarean Section in Kano, Nigeria. Ann. Med. Health Sci. Res. 2(1):33–36.
- Kazmi T, Saiseema S, Khan S (2012). Analysis of Cesarean Section Rate - According to Robson's 10-group Classification. Oman Med. J. 27(5):415–417.
- Parthasarathy S, Rajah C (2011). Feasibility of early breast feeding after caesarean section. Sri Lanka J. Child Health. 40:11-12.
- Ricci SS, Kyle T (2009). Maternity and Pediatric Nursing. Wolters Kluwer Health/ Lippincott Williams & Wilkins. pp. 665-669.
- Rowaily MA, Alsalem FA, Abolfotouh MA (2014). Cesarean section in a high-parity community in Saudi Arabia: clinical indications and obstetric outcomes. BMC Pregnancy Childbirth.14.92.
- Sarsam SE, Elliott JP, Lam GK (2005). Management of Wound Complications From Cesarean Delivery. CME REVIEW ARTICLE 60(7). Obstet. Gynecol. Surv. 60(7):462-73.
- Singh A, Channawar R (2009). A recent way of evaluating cesarean birth. J. Obstet. Gynecol. India. 59(6):547-551.
- Smaill FM, Gyte GML (2010). Antibiotic prophylaxis versus no prophylaxis for preventing infection after cesarean section (Review). The Cochrane Library Issue. pp.1 1-195.
- Talbot R (2014). Self-efficacy: women's experiences of pain in labour. BMJ 20(5).317-321.
- Torloni MR, Daher S, Betrán AP, Widmer M, Montilla P, Souza JP, Merialdi M (2011). Portrayal of caesarean section in Brazilian women's magazines: 20 year review. BMJ. 342.276.
- Treffers PE, Pel M (1993). The rising trend for caesarean birth. BMJ 307(6911):1017-1018.
- Theodhosi Gj, Kosturi S (2001). Sectio Cesarea. Reproductive health Vol II Neonatology & Obstetrics directed by Glozheni Orion, Kallajxhi Fedor. pp 217-225.
- Villar J, Valladares E, Wojdyla D, Zavaleta N, Carroli G, Velazco A, Shah A, Campodónico L, Bataglia V, Faundes A, Langer A,

- Narváez A, Donner A, Romero M, Reynoso S, de Pádua KS, Giordano D, Kublickas M, Acosta A (2006). Caesarean delivery rates and pregnancy outcomes: WHO 2005 global survey on maternal and perinatal health in Latin America. Lancet 367(9525): 1819-1829
- Yang YT, Mello MM, Subramanian SV, Studdert DM (2009). Relationship Between Malpractice Litigation Pressure and Rates of Cesarean Section and Vaginal Birth After Cesarean Section. Med. Care. 47(2):234–242.

International Journal of Nursing and Midwifery

 Related Journals Published by Academic Journals
 International Journal of Medicine and Medical Sciences
 Journal of Medicinal Plant Research
 African Journal of Pharmacy and Pharmacology

- Journal of Dentistry and Oral Hygiene
- Medical Practice and Reviews
- Journal of Public Health and Epidemiology

academiclournals